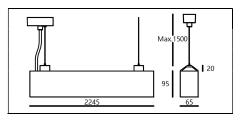





Art. No.: M5106132

Description: L65AG-2245-DI2700-4000K











Product descriptions

Line is not just a single profile lighting, but also a system of LED modulars that can be combined to any length and to create almost any configuration imaginable for interior spaces. Besides its compact structure, Line series is even designed with independent direct/indirect lighting output with separate intelligent control of brightness or color temperature, including three different types: anti-glare louvre for free glare, microprismatic diffuser for high visual comfort, opal PC diffuser for high efficiency. High-quality materials, Minimalist look, Versatile technology gives Line excellent aesthetics and high performance.

Technical data

Input	AC220V
Power consumption	122W
CRI	>90
CCT	Indirect - 2700-4000K
	Direct - 2700-4000K
Beam angle	Indirect - 100°
	Direct - 64°
Chromaticity tolerance	<3 SDCM
Rated lifetime	50000H (Ta 25°C)
Dimming method	DALI/Wireless
Dimming range	0-100%

Product features

- Compact, distinctively rectangular aluminium profile
- Direct light guided by high-efficiency LED minicell technology with highly specular reflector; indirect light guided by light-guide panels
- High visual comfort
- DALI/Wireless dimming available
- DALI versions occupy 8 addresses
 Wireless versions occupy 4 addresses
- Single or continuous line available


• Profile - matt white/matt black

Louvre - specular silver/specular black

Luminous intensity distribution curve

Indirect - LED 24W 2600Im 2700K+4000K

Direct - LED 76W 7800Im 2700K+4000K



L/m 2.4
W/m 0.8
H/m 1.5 1.2
Ēm/lx 998 1268
QTY 1 1

L: length of desk W: width of desk

H: height of luminaire to desk Ēm: average illuminance on desk (only for direct lighting)

LITEMATRIX(HK) CO LIMITED

Flat A 8/F No.227 Nathan Road Yau Ma Tei Kowloon Hongkong www.litematrixlighting.com Phone: 852 30501787

Fax: 852 30506957

E-mail:

sales@litematrix.net

852 30506957 changes

LiteMatrix reserves the right to make technical and design changes without prior notice.

2017.10






Art. No.: M5106132


Description: L65AG-2245-DI2700-4000K



Series	Length	Direct	Indirect	Color	Install
LAG	565mm	• Louvre	• LGP	15/16/25/26	Pendant
	1125mm	• Louvre	• LGP	15/16/25/26	Pendant
	1685mm	• Louvre	• LGP	15/16/25/26	Pendant
	2245mm	• Louvre	• LGP	15/16/25/26	Pendant
LVC	565mm	• MP	• LGP	01/02	Pendant
	1125mm	• MP	• LGP	01/02	Pendant
	1685mm	• MP	• LGP	01/02	Pendant
	2245mm	• MP	• LGP	01/02	Pendant
LHE	565mm	• PC	• LGP	01/02	Pendant
	1125mm	• PC	• LGP	01/02	Pendant
	1685mm	• PC	• LGP	01/02	Pendant
	2245mm	• PC	• LGP	01/02	Pendant



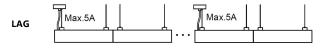
M9106101.001 Louvre Specular silver



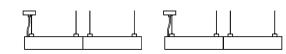
M9106101.002 Louvre Specular black

Mounting restriction

Single or continuous line available. The maximum load current should not exceed 5A.

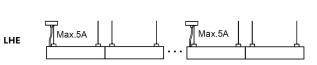


Two luminaires at most could be jointed together



Single or continuous line available. The maximum load current should not exceed 5A.

The maximum length of PC: 30 meters





M9103109.004 Junction box White

M9103109.008 Junction box with side opening White



M9103109.005 Junction box Black

M9103109.009 Junction box with side opening Black



M9106101.003

Connecting device

Installation Info

Pay attention to the following information when or before installation:

LVC

Standard length of suspension cord: 1.5 meters;

Standard length of supply cord: 1.7 meters;

DO NOT reduce the quantity of suspension cord when two or more luminaires are jointed together.

Phone: 852 30501787

Fax: 852 30506957

sales@litematrix.net

E-mail:

LiteMatrix reserves the right to make technical and design changes without prior notice.

2017.10