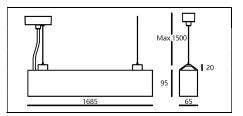





Art. No.: M5106111

Description: L65AG-1685-4000K











#### **Product descriptions**

Line is not just a single profile lighting, but also a system of LED modulars that can be combined to any length and to create almost any configuration imaginable for interior spaces. Besides its compact structure, Line series is even designed with independent direct/indirect lighting output with separate intelligent control of brightness or color temperature, including three different types: anti-glare louvre for free glare, microprismatic diffuser for high visual comfort, opal PC diffuser for high efficiency. High-quality materials, Minimalist look, Versatile technology gives Line excellent aesthetics and high performance.

### **Technical data**

AC220V Input Power consumption 72W CRI >90 CCT 4000K Beam angle 64° Chromaticity tolerance <3 SDCM Rated lifetime 50000H (Ta 25°C) Dimming method On-off or DALI/Wireless Dimming range On-off or 0-100%


#### **Product features**

- Compact, distinctively rectangular aluminium
- Direct light guided by high-efficiency LED minicell technology with highly specular reflector
- High visual comfort
- On-off/DALI/Wireless dimming available
- DALI versions occupy 2 addresses Wireless versions occupy 2 addresses
- Single or continuous line available

• Profile - matt white/matt black Louvre – specular silver/specular black

### Luminous intensity distribution curve

LED 57W 6100lm 4000K



L/m 1.8 W/m 0.8 H/m 949 1233 Ēm/lx QTY

L: length of desk W: width of desk

H: height of luminaire to desk Ēm: average illuminance on desk

LITEMATRIX(HK) CO LIMITED

Flat A 8/F No.227 Nathan Road Yau Ma Tei Kowloon Hongkong www.litematrixlighting.com

852 30501787 Phone:

852 30506957 Fax: sales@litematrix.net E-mail:

LiteMatrix reserves the right to make technical and design changes without prior notice.

2017.10




# **Line** Pendant

Art. No.: M5106111


Description: L65AG-1685-4000K



Series	Length	Direct	Indirect	Color	Install
LAG	565mm	• Louvre	• LGP	15/16/25/26	Pendant
	1125mm	• Louvre	• LGP	15/16/25/26	Pendant
	1685mm	• Louvre	• LGP	15/16/25/26	Pendant
	2245mm	• Louvre	• LGP	15/16/25/26	Pendant
LVC	565mm	• MP	• LGP	01/02	Pendant
	1125mm	• MP	• LGP	01/02	Pendant
	1685mm	• MP	• LGP	01/02	Pendant
	2245mm	• MP	• LGP	01/02	Pendant
LHE	565mm	• PC	• LGP	01/02	Pendant
	1125mm	• PC	• LGP	01/02	Pendant
	1685mm	• PC	• LGP	01/02	Pendant
	2245mm	• PC	• LGP	01/02	Pendant



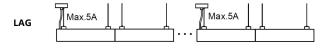
M9106101.001 Louvre Specular silver



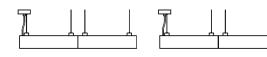
M9106101.002 Louvre Specular black

# Mounting restriction

Single or continuous line available. The maximum load current should not exceed 5A.



Two luminaires at most could be jointed together



Single or continuous line available. The maximum load current should not exceed 5A.

The maximum length of PC: 30 meters





### M9103109.004 Junction box White

M9103109.008

Junction box with side opening
White



### M9103109.005

Junction box Black

## M9103109.009 Junction box with side opening Black



M9106101.003

Connecting device

### Installation Info

Pay attention to the following information when or before installation:

LVC

LHE

Standard length of suspension cord: 1.5 meters;

Standard length of supply cord: 1.7 meters;

DO NOT reduce the quantity of suspension cord when two or more luminaires are jointed together.

LITEMATRIX(HK) CO LIMITED

Phone: 852 30501787

Fax: 852 30506957

LiteMatrix reserves the right to make technical and design changes without prior notice.

Flat A 8/F No.227 Nathan Road Yau Ma Tei Kowloon Hongkong Fax: 852 30506957
www.litematrixlighting.com E-mail: sales@litematrix.net

2017.10